PRODUCT INFORMATION



CD8α mAb (2.43), InVivoPure+

Endotoxin level ≤ 1 EU/mg

Description:

The CD8α monoclonal antibody (clone 2.43) was purified from supernatant of TIB-210[™] 2.43 from the ATCC.*

The CD8 α mAb (2.43) reacts with the 32-34 kDa alpha subunit of mouse CD8, known as CD8a or CD8 alpha. The CD8 α mAb (2.43) is widely used as a phenotypic marker for mouse CD8 on cytotoxic T cells, thymocytes, as well as on certain cell types that do not also express the TCR, including some NK cells and lymphoid dendritic cells [1].

This antibody is produced exclusively under serum-free conditions from hybridoma and purified with Protein-A or Protein-G affinity chromatography.

Product-ID: AK3604P+

Clone: 2.43

Immunogen: Animals were immunized with CTL Clone L3 cells.

Host: Rat

Clonality: Monoclonal

Isotype: IgG2b κ

Formulation: Clear Liquid, PBS, pH 7.4, 0.2 µm sterile filtered

Concentration: ≥ 1 mg/mL

Purity: ≥ 95 % (CGE, reducing conditions)

≤ 5 % aggregates (analytical SEC)

Endotoxin: \leq 1 EU/mg (LAL test)

Storage: 2 - 8 °C

The product is for research use only and not for use in diagnostic or therapeutic procedures.

*The ATCC trademark and trade name and any and all ATCC catalog numbers are trademarks of the American Type Culture Collection.

InVivo BioTech Services GmbH is certified to ISO 9001 and ISO 13485.

Literature:

[1] Zamoyska R. The CD8 coreceptor revisited: one chain good, two chains better. Immunity. 1994 Jul;1(4):243-6. Doi: 10.1016/1074-7613(94)90075-2. PMID: 7889412.

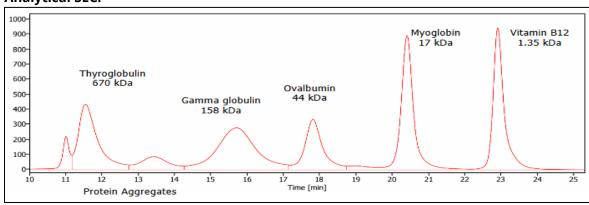
PRODUCT INFORMATION

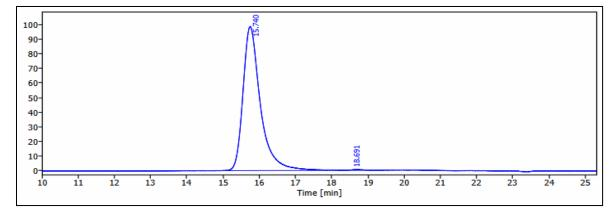


CD8α mAb (2.43), InVivoPure+

— Supplementary Data

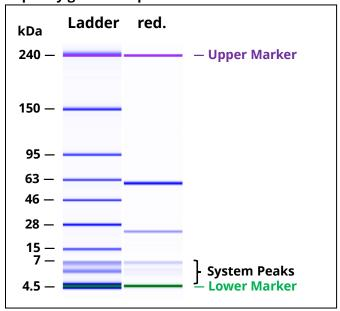
Analytical SEC:





Analytical SEC of purified protein (blue) in comparison with gel filtration standard (red).

Capillary gel electrophoresis:



CGE of the purified protein under reducing (red.) conditions.